INTERIOR LIGHTING

NEW LAPCV413, LAPCV414 AND LAPCV415 INTERIOR LIGHTING AVAILABLE IN THREE OPERATING MODES



INTRODUCING THE NEW LAPCV413, LAPCV414 & LAPCV415 LED INTERIOR LIGHTING, ALL AVAILABLE IN DIRECT FEED, **ON/OFF TOUCH SWITCH AND PIR MOTION SENSOR FITTINGS.**

Manufactured from heavy-duty aluminium housing, this new interior light range is ideal for a wide range of commercial applications. Choose from a traditional round design (LAPCV413) or rectangular options in two different lengths (LAPCV414 & LAPCV415).









KEY POINTS











APPLICATIONS













Multi-voltage (10-30V)

MAIN FEATURES

- Heavy duty metal housing
- Direct feed, on/off touch switch and PIR motion sensor

LAPCV415

- Manufactured with 1W OSRAM LEDs
- 6000K cool white colour temperature
- -30°C to +50°C extreme temperature reliability
- 13mm low-profile design

LAPCV413

- ✓ 28 x 1W OSRAM LEDs
- ✓ 1187 effective Lumen



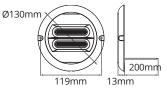




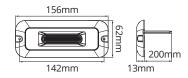




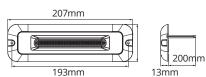




| Part Number | Operating Mode |
|----------------|-------------------|
| LAPCV413/DF | Direct Feed |
| LAPCV413/TS | Touch Switch |
| LAPCV413/PIR | PIR Motion Sensor |



| Part Number | Operating Mode |
|----------------|-------------------|
| LAPCV414/DF | Direct Feed |
| LAPCV414/TS | Touch Switch |
| LAPCV414/PIR | PIR Motion Sensor |



| Part Number | Operating Mode |
|----------------|-------------------|
| LAPCV415/DF | Direct Feed |
| LAPCV415/TS | Touch Switch |
| LAPCV415/PIR | PIR Motion Sensor |





